

HAPPY HOLIDAYS!!

It's time to have some fun, Summer holidays have just begun. You can dance, you can sing

That will be a wonderful

thing!

Put together a jigsaw, bake a cake,

Or may be a chocolate or strawberry shake.

Help your mom and dad as you always should

Care for your grandparents as a young SDPIAN would!

Work, enjoy, have fun – with your head held high.

GENERAL INSTRUCTIONS

LET HEALTHY LIFESTYLE BE YOUR PRIORITY

- Wash hands frequently using soap and water.
- Eat healthy food.
- Drink plenty of water.
- Go for walk and exercise regularly.
- Trim your nails regularly.
- Take bath every day.

BE A WONDERFUL HUMAN BEING

- Follow a schedule during holidays.
- Watch educational channels like Discovery Kids, AnimalPlanet etc.
- Be a helping hand to your parents and learn the skill ofshared responsibility.
- Feed and help the needy people.
- Pray to almighty every day.
- Use magic words: Thank you, Sorry, Excuse me, Please etc.

DEVELOP LANGUAGE SKILLS

- Converse in English.
- Read more and more of story books and learn new words.
- Read headlines of newspaper daily.

INSTRUCTIONS TO BE FOLLOWED WHILE DOING HOLIDAYS' HOMEWORK

6

- Take the print outs of the worksheets attached and complete them in your own handwriting.
- Compile all the worksheets in a beautiful folderand submit the folder on 5th July 2023.
- Do Maths Test Paper-1&2 given in the book.

()

- Revise all the work done in all the subjects in theclass.
- Practice for Role Play Competition on the theme 'Our Community Helpers' to be held in the monthof July.

00

LEARN BEYOND THE CLASSROOM WITH E-LEARNING

E-Learning is an empowering tool for students to enhance their knowledge and skills. Enhance your learning in a fun way by watching the given videos.

ENGLISH

• Lesson-"My Family"

https://youtu.be/EwmCW7jgPAU

• Lesson-"I want a Garden"

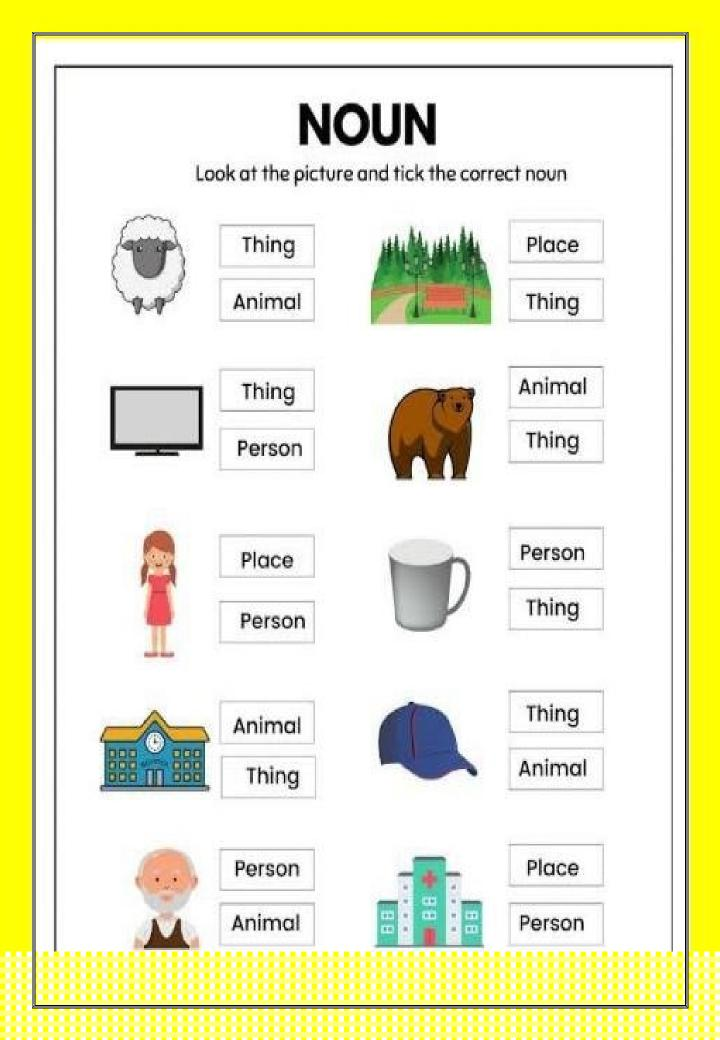
https://youtu.be/NCjBrYmywZE


<u>EVs</u>

• Lesson-"My Body"

https://youtu.be/HCkxhCDOrw


Lesson-"Good Habits"
<u>https://youtu.be/bN36nh-2tu1</u>

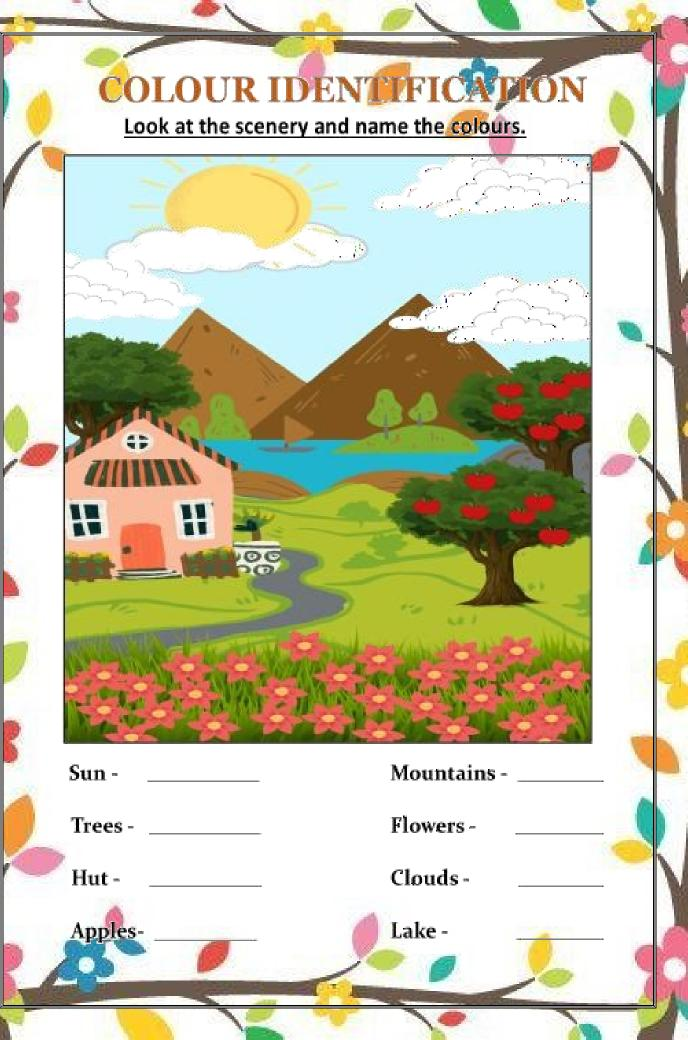




PHONIC BLEND


Look at the given pictures and fill in the missing letters to complete the 'th' sound words.






FUN WITH WEEK DAYS

Read the given days of the week and write down its next day.





		KAN-JOK-	
Ć	दिए गए शब्द	ों से वाक्य बनाइए।	
0	1. महल -		
	1. 4001-		Ď
	2.नाव -		
K	<u>्र</u> ाजन		
	3. खत		
	4. गाना -		
	5. फल -		
	6. गाजर -		
3			
50	7. যাहर -		
59	८. तबला -		6
Ó			
Õ	9. कसरत -		
	10. अखबार-		Č
ŏ			
		AT MALE	
5	OK ····	K U A U Z	
	0×		

शब्दों की रेलगाड़ी

नीचे दिए गए उदाहरण के अनुसार शब्दों को पढ़कर अंतिम वर्ण से नया शब्द बनाइए।



नए शब्दों का खेल नीचे दिए गए वर्णों से नए शब्द बनाइए।

ध

मा

ता

Greater and Smaller


Pick up the greater number and write it in the box in front of the alligator's open mouth and the smaller one behind its tail.

17,38	
23 , 25	-
19 , 20	Ž
6,16	2
15,25	0
29,35	P
11,23	
15,16	6
12,24	
18,22	9
X	
	23,25 19,20 6,16 15,25 29,35 11,23 15,16 12,24

Greatest Number and Smallest Number* Colour the greatest number with Blue and smallest number with Red.

20)

Number Names and Numerals Count each object in the picture and write its numeral and numeral and number name.





















BODY PARTS

Choose the correct words from the list box and write them in the correct boxes.

word lis

- arm
- . leg
- foot
- eye
- ear
- knee
- hand
- finger
- shoulder

SPEAKING ACTIVITY

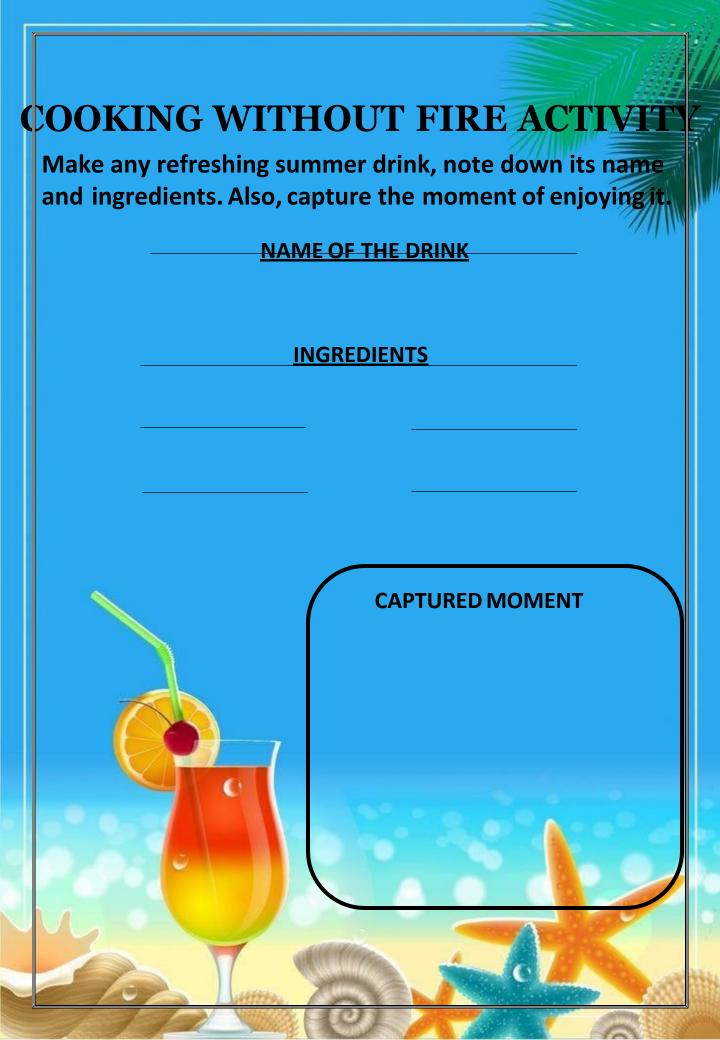
Learn 6 to 7 sentences on the given topics for the speaking activity to be held in the school after summer vacations according to the roll numbers.


Roll Number (1 to 10) – MY MOTHER Roll Number (11 to 20) – MY SCHOOL Roll Number (21 to 29) – MY FAMILY

WRITING ACTIVITY

Write 6 to 7 lines on given topics according to your roll numbers.

Roll Number (1 to 10) – MY HOUSE RollNumber (11 to 20) – MY GARDEN Roll Number (21 to 29) – MY TOY





MAKE A BEAUTIFUL COLLAGE OF TREES AND FLOWERSFOUND IN DAMAN AND NICOBAR ISLANDS .

DO THE GOOD WORK TO MAKE WORLD A BETTER PLACE

- FEED STRAY DOGS
- HELP NEEDY
- PLANT A SAPLING
- GIVE WATER AND GRAINS TO BIRD

Note: Make a video or capture a picture and upload it on the GO\$HARPENER platform.



2.

LET US HAVE FUN WITH NUMBERS CAN YOU RECITE NUMBER NAMES 1-10 IN YOUR MOTHER TONGUE? TAKE A HELP OF YOUR MOTHER IN RECITING NUMBER NAMES 1-10					
ENGLISH	SANSKRIT	MOTHER TONGUE			
ONE	प्रथमः				
TWO	द्वितीयः				
THREE	तृतीयः				
	<u></u>				

ARTS CLASS 1

The students need to complete following pages

Activites

Birds (page no 10)

Juicy fruits (colouring and thumb impression) (page no12 Sheep (cotton craft) (page no 22) Honey bee (paper crumpling activity) (page no)27 Singing bird (fevicol impression activity) (page no 31) Cheetah hand printing (page no 38-39) Flowers vegetable printing (page no 29) Flower garden(pencil shaving technique) (page no 26)





Complete the worksheet given on the Google lin https://forms.gle/FsTPS9UPdF2E1x5i7



